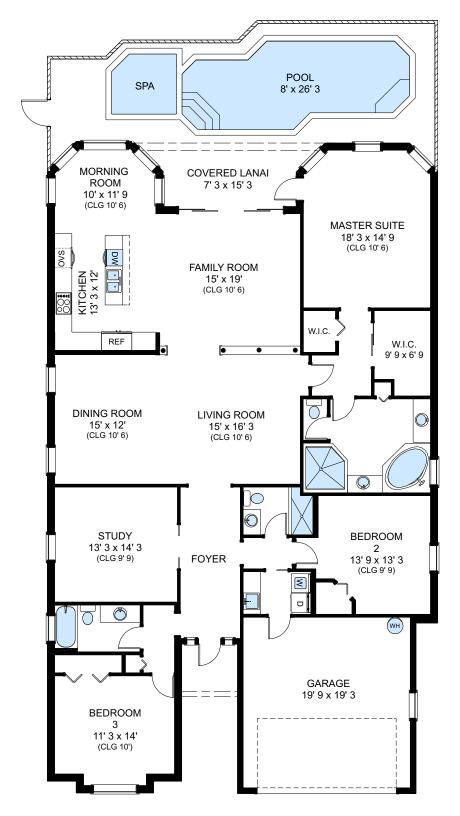


Floor Plans

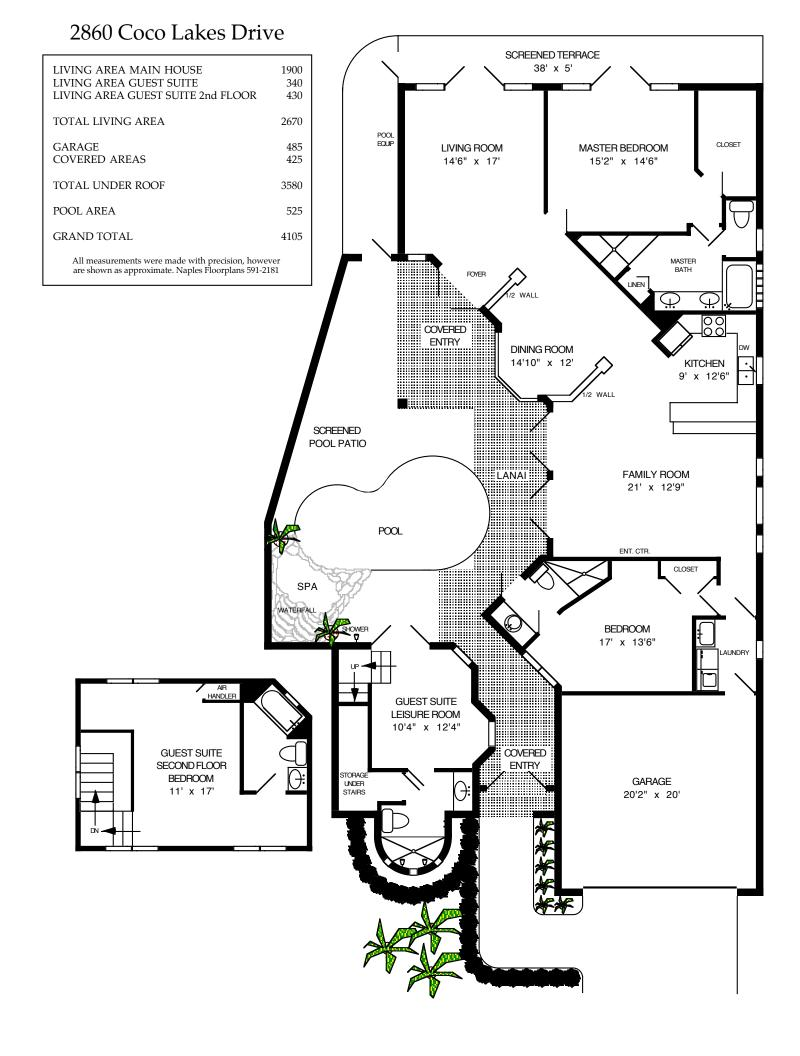
These floor plans have been assembled as a resource for you. They may not be inclusive of every home in the community.

Please note that over time, owners may make modifications to spaces that may not be captured in these original floor plans.

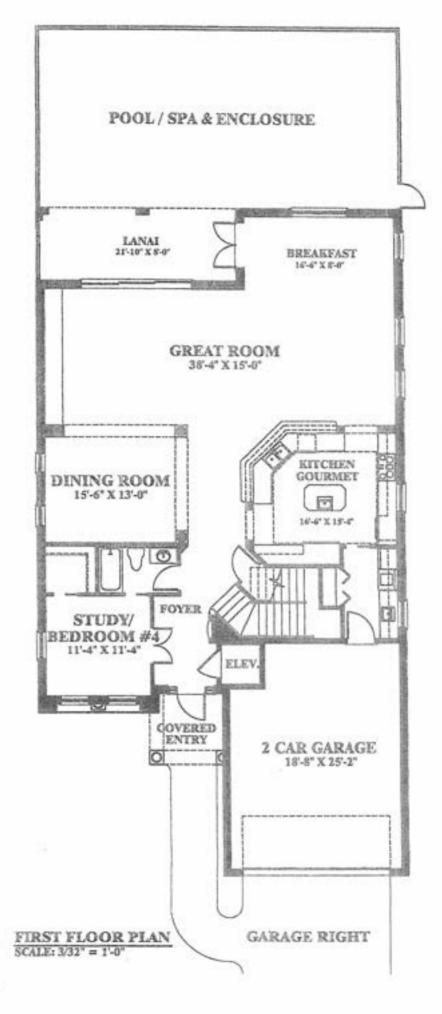
Renderings are not a guarantee of space measurement. Interested parties should verify through their own secured services.



TOTAL UNDER AIR Garage Covered Entry Covered Lanai	416 39	sq. ft. sq. ft. sq. ft. sq. ft.
TOTAL UNDER ROOF Lanai/Pool		sq. ft. sq. ft.
TOTAL AREA	3814	sq. ft.







The SEVILLA

3 BEDROOMS 3 BATHS STUDY / BEDROOM 4 2 CAR GARAGE

FIRST FLOOR AREA CALCULATIONS

SECOND FLOOR AREA CALCULATIONS

2ND FLOOR LIVING AREA = 1,681 S.F. TOTAL = 1,681 S.F.

TOTAL AREA CALCULATIONS

 1ST FLOOR LIVING AREA
 = 1,897 S.F.

 2ND FLOOR LIVING AREA
 = 1,681 S.F.

 TOTAL LIVING AREA
 = 3,578 S.F.

 1ST FL. COVERED LANAI
 = 175 S.F.

 GARAGE
 = 493 S.F.

 COVERED ENTRY
 = 55 S.F.

= 4.301 S.F.

TOTAL BUILDING

The SEVILLA

3 BEDROOMS

3 BATHS

STUDY/BEDROOM 4

2 CAR GARAGE

FIRST FLOOR AREA CALCULATIONS

 1ST FLOOR LIVING AREA
 = 1,897 S.F.

 GARAGE
 = 493 S.F.

 COVERED LANAI
 = 175 S.F.

 COVERED ENTRY
 = 55 S.F.

 TOTAL
 = 2,620 S.F.

SECOND FLOOR AREA CALCULATIONS

2ND FLOOR LIVING AREA = 1,681 S.F. TOTAL = 1,681 S.F.

TOTAL AREA CALCULATIONS

1ST FLOOR LIVING AREA = 1,897 S.F. 2ND FLOOR LIVING AREA = 1,681 S.F.

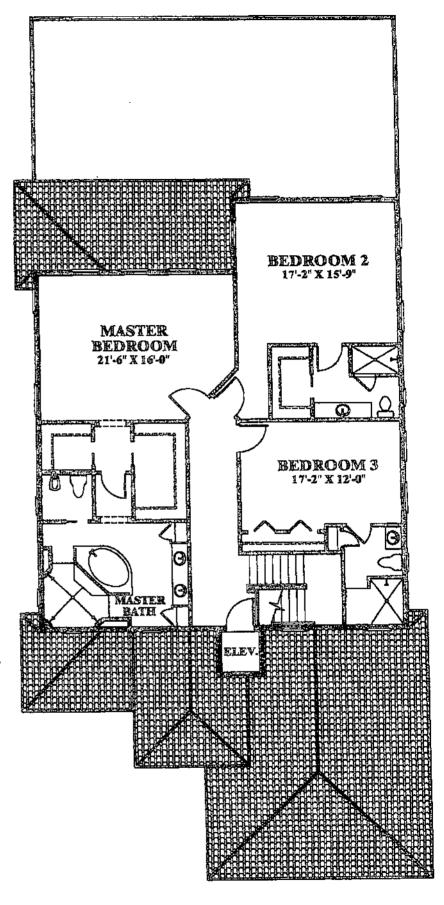
TOTAL LIVING AREA = 3,578 S.F.

1ST FL. COVERED LANAE = 175 S.F.

GARAGE = 493 S.F.

COVERED ENTRY = 55 S.F.

TOTAL BUILDING =4,301 S.F.



SECOND FLOOR PLAN SCALE: 3/32" = 1'-0"